theWI LEARNING HUB

WI Online Training Access and Completion Guide

https://learninghub.thewi.org.uk/

Step 1: Go to the <u>Learning Hub</u> site, click 'WI Roles Area' from the menu, then select 'Federation Role Area' or 'WI Role Area', and select the course you wish to complete or click on the relevant direct link below. From here you can read more information by clicking the '+' icon and click 'Book Now For Free' to be taken through to the booking page.

Federation Trustee Training: https://learninghub.thewi.org.uk/book-federation-trustee-training/

WI Adviser Training: https://learninghub.thewi.org.uk/book-federation-trustee-training/

WI Officer Induction: https://learninghub.thewi.org.uk/on-demand/courses/wi-training-on-demand-wi-officer-induction/

WI Resolution Training: https://learninghub.thewi.org.uk/on-demand/courses/wi-training-on-demand-wi-resolution-online-training/

WI Adviser Area

Welcome to the WI Adviser Area!

Here, you'll find a range of resource documents designed to support you in your role. Whether you're an experienced WI Adviser or newly appointed, you can also register for online training to enhance your skills and knowledge.

WI Adviser Online Training



Book your space onto the WI Adviser Online Training to

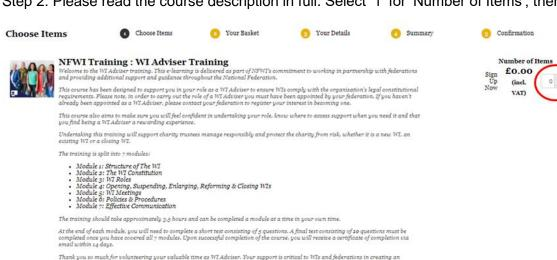
Please note this training is for existing WI Advisers and new WI Advisers.

Upon completion, we recommend completing this online training every 2 years to ensure you are up to date with all existing and new policies and guidance, which are reviewed frequently by NFWI.





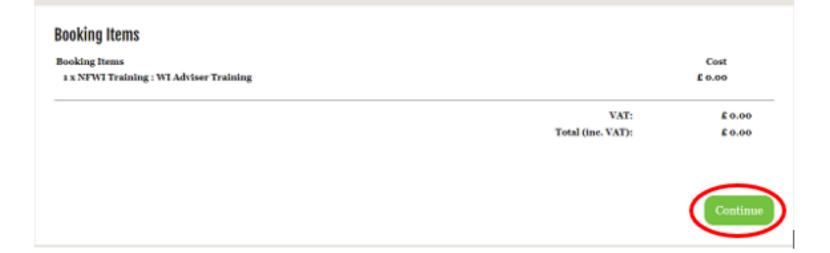
Step 2: Please read the course description in full. Select '1' for 'Number of Items', then scroll to the bottom of the page and click 'Continue'.



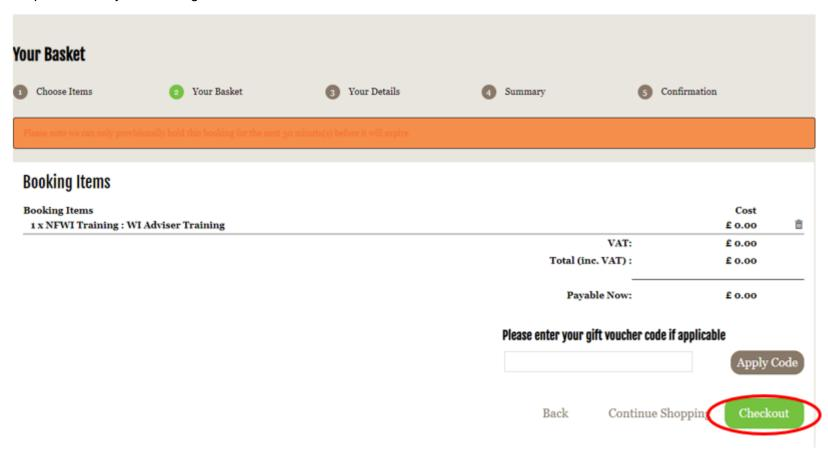
Please note this training is for existing WI Advisers and new WI Advisers. Upon completion, we recommend completing this training every 2 years to ensure you are up to date with all existing and new policies and guidance which are reviewed frequently by NFWI.

Once you have booked this course, you will receive a confirmation email upon registration which will include your link to access the elearning ratining and passwords to unlock each area at the bottom of your email. (If you do not receive a confirmation email please check your semifunk email boxes or sign into the Your Account' section of the Learning Hub website to retrieve all of your booking and course information)

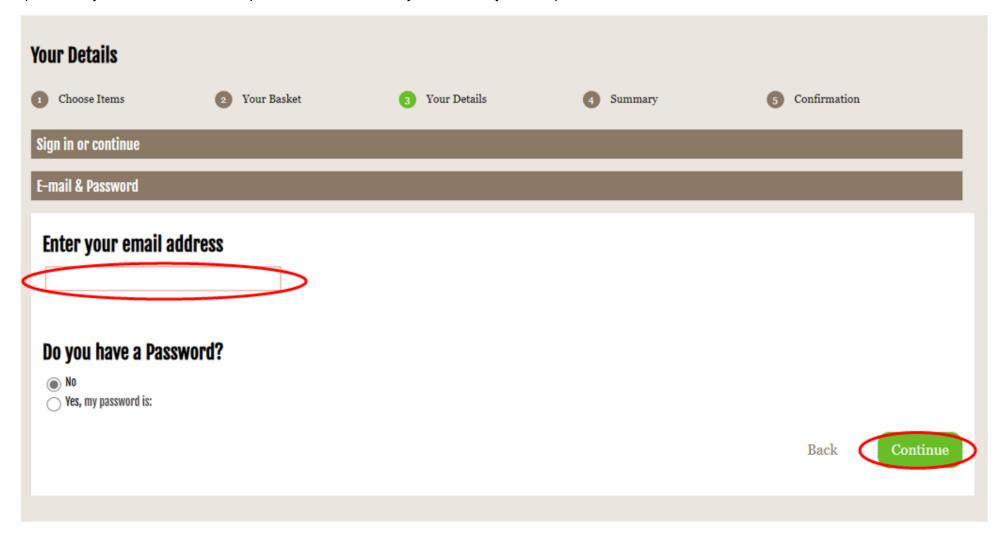
enriching experience for our members and for the generations to come.



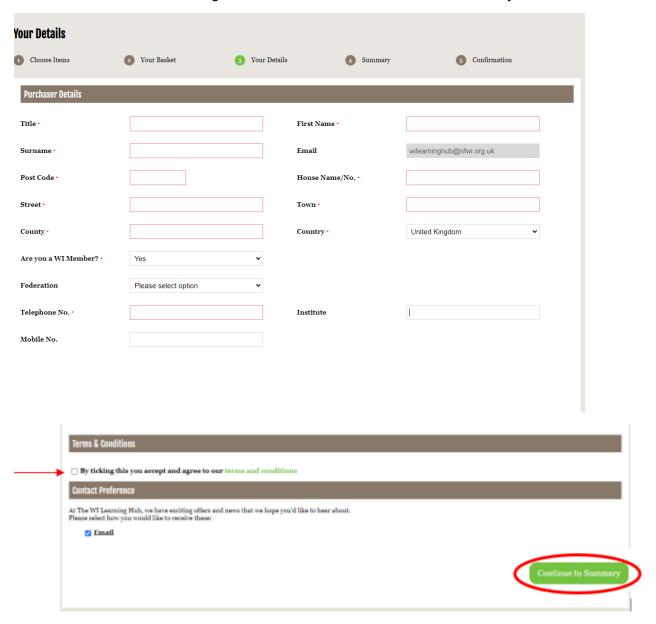
Step 3: Review your booking items and click 'Checkout'.



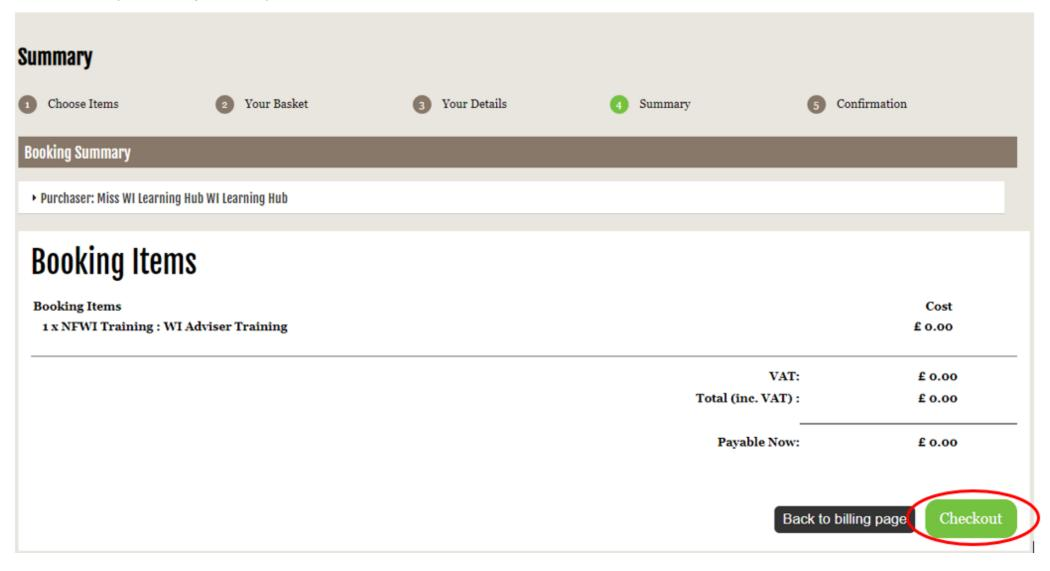
Step 4: Enter your email address and password or click 'No' if you have not yet set a password.



Step 5: The purchaser details page will then be shown. If the fields are not already populated, please enter your details. Scroll down to read and accept the terms and conditions but ticking the box and then click 'Continue to Summary'.



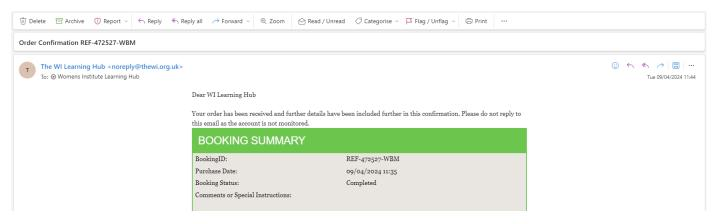
Step 6: Review your bookings summary and click 'Checkout'.



Step 7: You will then be shown a page confirming your order and a confirmation email will be sent to you shortly.

Confirmation	Choose Items	2 Your Basket	3 Your Details	4 Summary	5 Confirmation
Success					
If you wish to manage your order or	profile, please log into MyAccoun	nt			
Booking Summary	l				
Thank you for your Booking A confir	mation email has been sent to w	ilearninghub@nfwi.org.uk			
BookingID: Purchase Date: Booking Status:					
Full Name: Full Address:					
Contact Number: Email Address:					
Booking Items					
Booking Items					Cost
1 x NFWI Training : WI Adv	riser Training				£ 0.00
				VAT:	£ 0.00
				Total (inc. VAT):	£ 0.00
				Payable Now:	£ 0.00

Step 8: If you are unable to locate the email in your inbox, please check your junk/spam folder or run a search for noreply@thewi.org.uk. Your confirmation email will show a summary of the booking. Scroll down to see the training information and click on the link to access the online training. Please keep the email saved so you can come back to the online training as required. This will allow you access to all relevant training modules.

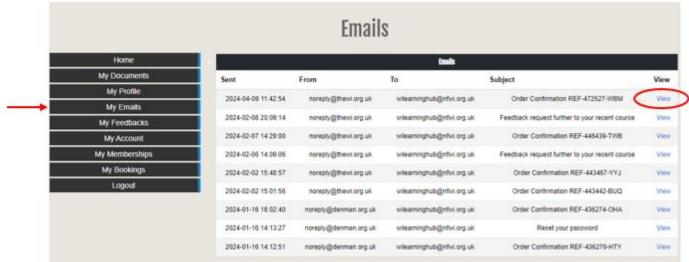


Thank you for signing up to WI Adviser Training.

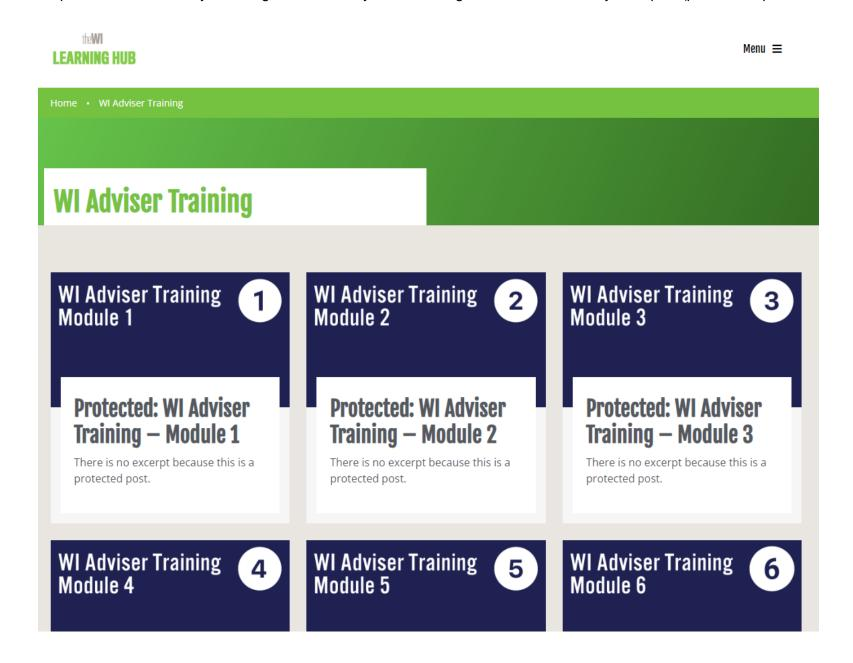
To access this training, pleas PRESS HERE

Alternatively, you can access the information in the 'My Account' section of the Learning Hub. From the site homepage click 'Sign into My Account' and then 'My Emails'. Click 'View' on the right-hand side and scroll down to see the email.





Step 9: The link will take you through to a summary of the training. Click on the module you require (please complete the modules in order).



Step 10: After you click on a module please click on the password box, input the password and then click 'Enter'. All passwords are detailed in your confirmation email.

Protected: WI Adviser Training - Module 1

This content is password protected. To view it please enter your password below:



Step 11: You will then be taken to the module page. There is a description to read, including details of the approximate time to complete.

Protected: WI Adviser Training – Module 1

Welcome to module 1 of the WI Adviser training.

In this module we will share some information about The WI, our history, our purpose more commonly known as the charitable objects, our values, how the WI achieves its charitable objects, explore our theory of change, explore our theory of change diagram, the organisation structure and finally our strategic vision. We hope that by the end of the session you will have a good understanding of the organisation which is crucial to you role.

This module will take approximately ... minutes to complete.

Please find the video below for you to watch, followed by the short test for you to complete before moving onto Module 2:

Step 12: Click on the 'play' button to play the video. You can click the same icon to pause at any time, increase the volume with the speaker icon and turn on or off closed captions via the 'CC' icon. You can select full screen mode using the far right icon.

Module 1 - Structure of the WI

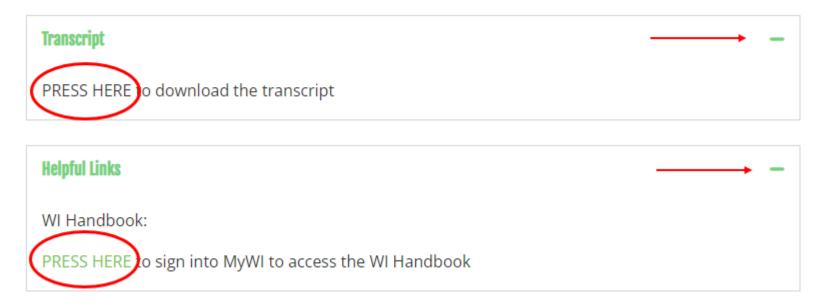


WI ADVISER E-LEARNING

Module 1: Introduction to the WI Adviser E-Learning



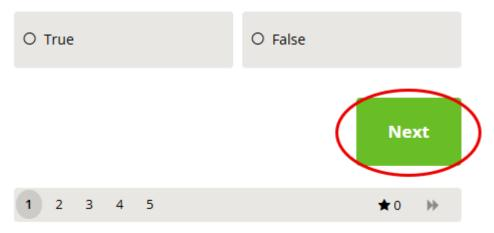
Step 13: Scroll down the page to access additional resources including transcript and helpful links. Click on the + or – icon to view or hide each section and then click the link to download.



Step 14: You will have 20 minutes to complete the test and three attempts to achieve an 80% or higher pass rate. Select your answer for each question and click 'Next'. When you have completed the test, you will see a summary of your result. If you need to retake the test, please rewatch the video and refresh the page to retake the test.


WI Resolution Training - Module 4 Completion

The Resolution Submission form is usually available from July.



Step 14: At the end of the test you will be asked to input some of your details. Simply click on the box, enter your details and click to 'Next'.

Please enter your full name:



Step 16: Once you have completed all modules including the tests you will receive a certificate of completion. Your certificate will be available to download on screen immediately after taking the test and also sent via email, simply click the link on screen or in the email to open the PDF certificate. Please inform your federation once you have successfully completed the online training. Please note it can take up to four weeks for NFWI internal records to be updated. Please note, certificates are not issued for WI Officer Inductions.

